
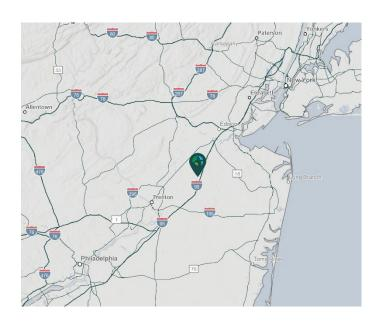
205,356 SF

Industrial Space For Lease





7 Santa Fe Way Cranbury, NJ 08512 USA



LOCATION

- Located in a Class A, 2 million SF industrial park
- Immediate access to Route 130 and NJ Turnpike Exit 8A
- ± 35 miles from Newark Liberty International Airport and Port Newark-Elizabeth
- ± 50 miles from New York City and Philadelphia

FACILITY

- 501,400 SF total building size
- 205,356 SF available space
- 7,208 SF office
- 32' clear height
- 44' x 52' column spacing
- 33 dock doors, cross dock configuration
- 2 drive-in doors
- 2000 amps, 3 phase, 480/277 volt electrical service
- ESFR sprinkler system
- LED motion sensor lighting

ADVANTAGES AND AMENITIES

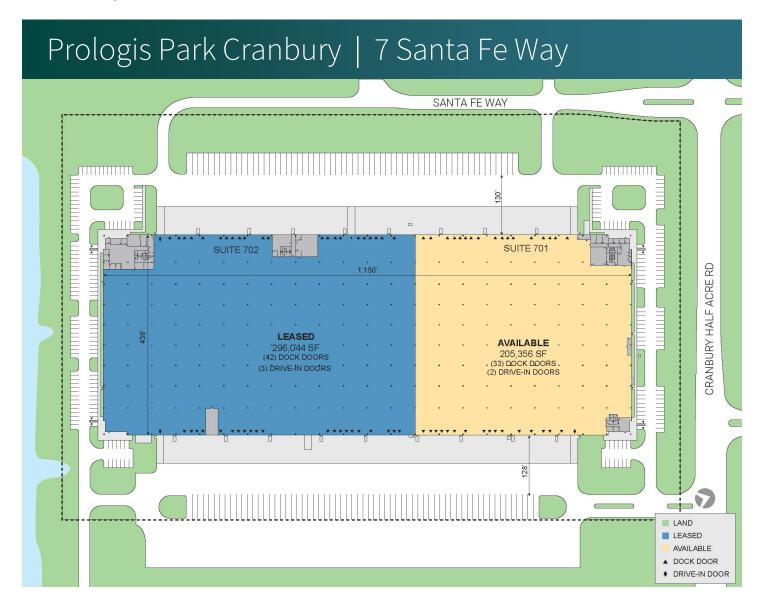
- Fast, cost-effective forklift and racking sourcing through Prologis Essentials
- Prologis Clear Lease® Know your lease expenses and capital costs with greater certainty before you sign

Your single-source service for efficient move-in and operations: <u>prologisessentials.com</u>

205,356 SF

Industrial Space For Lease







KBC Advisors

Marc Petrella marc.petrella@kbcadvisors.com cell +1 732 261 6317 90 Woodbridge Center Drive Suite 110 Woodbridge, NJ 07095 USA

KBC Advisors

Jason Goldman jason.goldman@ kbcadvisors.com cell +1 201 280 5360 90 Woodbridge Center Drive Suite 110 Woodbridge, NJ 07095 USA

KBC Advisors

Andrew Siemsen andrew.siemsen@ kbcadvisors.com cell +1 201 306 5019 90 Woodbridge Center Drive Suite 110 Woodbridge, NJ 07095 USA

Prologis

Paul Rosen prosen@prologis.com ph +1 201 635 6013 One Meadowlands Plaza Suite 100 East Rutherford, NJ 07073 USA