
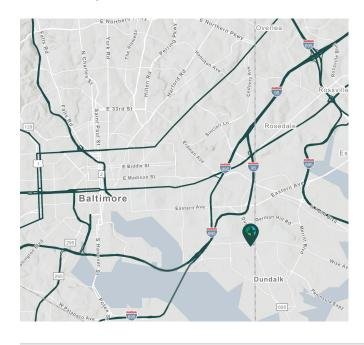
195,000 SF

Industrial Space For Lease





6300 Beckley Street Baltimore, MD 21224 USA



LOCATION

- Immediate access to I-95
- Immediate access to the Port of Baltimore
- Multi-market accessibility to Baltimore, Philadelphia, and Washington, D.C.

FACILITY

- 195,000 SF available
- 3,457 SF office space
- Available November 2024
- 26' clear height
- 42-6' x 38-4' column spacing
- 23 dock doors; 18 with levelers; 5 with edge-of-docks
- 2 drive-in doors
- 23 trailer drops
- 74 parking spaces
- 1,200 amps; 277-480v electric service
- LED lighting
- Foreign Trade Zone #74

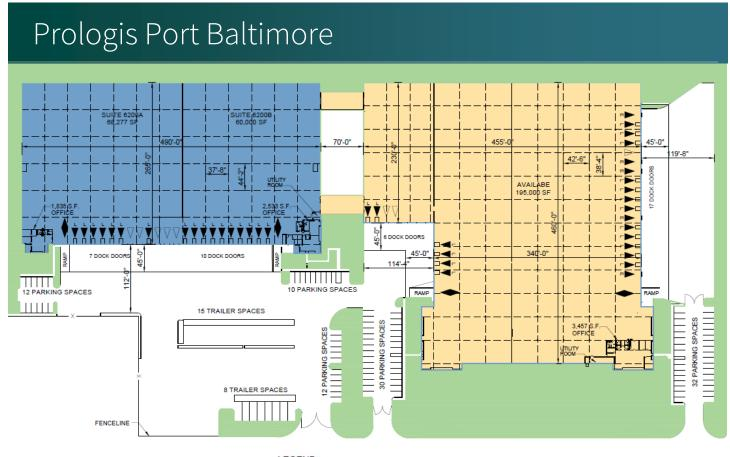
ADVANTAGES AND AMENITIES

- Prologis Clear Lease® Know your lease expenses and capital costs with greater certainty before you sign.
- Fast, cost-effective forklift and racking sourcing through Prologis Essentials

195,000 SF

Industrial Space For Lease





LEGEND:

DOCK POSITION

▲ DOCK POSITION W/LEVELER

DOCK POSITION W/EDGE OF DOCK

R TRAILER RESTRAINT

FUTURE DOCK POSITION

▲ DRIVE-IN DOOR

LAND

LEASED AREA

AVAILABLE AREA



CBRE, Inc.

Jon Casella jonathan.casella@cbre.com ph +1 410 244 3127 100 E. Pratt Street Suite 1700 Baltimore, MD 21202 USA

CBRE, Inc.

Toby Mink toby.mink@cbre.com ph +1 410 244 3171 100 E. Pratt Street Suite 1700 Baltimore, MD 21202 USA

CBRE, Inc.

Bill Pellington bill.pellington@cbre.com ph +1 410 244 3137 100 E. Pratt Street Suite 1700 Baltimore, MD 21202 USA

Prologis

Karen Cherry kcherry@prologis.com ph +1 410 872 4560 6721 Columbia Gateway Drive Suite 150 Columbia, MD 21046 USA