
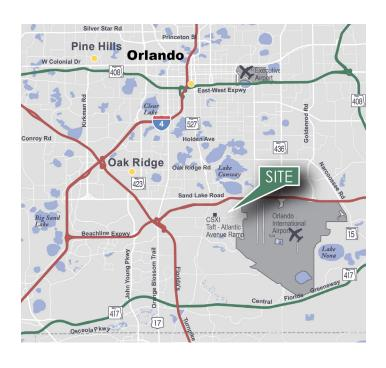
22,720 SF

Industrial Space For Lease





2425 E. Landstreet Road Orlando, FL 32824 USA



LOCATION

- Just south of the Beachline Expressway (SR 528) and immediately adjacent to Orlando International Airport
- Excellent access to Sand Lake Road, Orange Avenue and Orange Blossom Trail (US 441)

FACILITY

- 55,456 SF building
- Rear loading
- 22' clear height
- 140' building depth
- 50' x 40' column spacing (typical)
- 250' shared truck court
- 1.55 / 1,000 SF parking

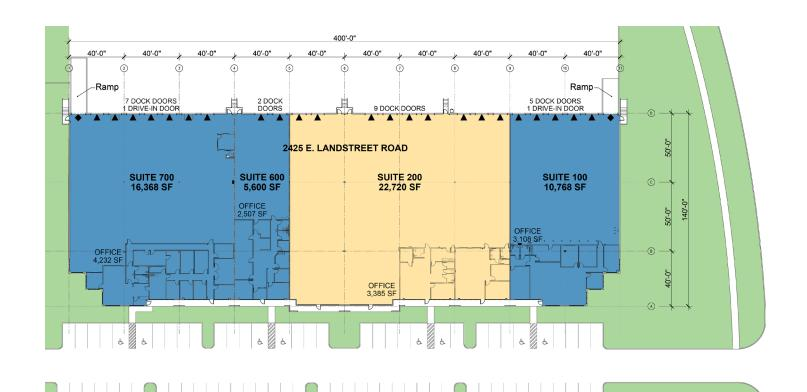
SUITE 200

- 22,720 SF available
- 3,385 SF of office
- Nine dock doors

Industrial Space For Lease



Prologis Airport DC



LEGEND

AVAILABLE

LEASED

▼ DOCK DOOR

DRIVE-IN DOOR



Lee & Associates

William "Bo" Bradford, SIOR, CCIM bbradford@lee-associates.com +1 321.281.8502 phone 1017 E. South Street Orlando, FL 32801 USA

Lee & Associates

Tom McFadden, sior tmcfadden@lee-associates.com +1 321.281.8501 phone 1017 E. South Street Orlando, FL 32801 USA